BOAT LIFT & DOCK SERVICE

CREATING MEMORIES ONE DOCK AT A TIME

Zblservice.com | zach@zblservice.com | Zach Sherwin - 402.297.4247 Don Tex - 402.619.6858 | Brock Altman - 402.960.0403

THE PREMIER DEALER IN THE MIDWEST

Thank you to our incredible team and amazing customers - Zach's Boat Lift & Dock Service is the number one ShoreMaster dock and boat lift dealer in the Midwest. As a premier custom dealer - we stock more ShoreMaster products than anyone in the Midwest allowing our customers to quickly have their newest dock, lift or accessories installed upon request. We strive everyday to give our customers the very best product, customer service and support. No matter what, we will always put the customer first.

Zach grew up on a lake in Nebraska and there's nothing about lake life he doesn't love. From being on the water to meeting new people to building great products - he loves it all, so nearly twenty years ago, when the opportunity presented itself - Zach's Boat Lift & Dock Service was born. The company that started as 1 now has 11 amazing employees and the dedication, compassion, energy and unique skill set with EACH individual on our team is second to none. Our team of amazing employees is what makes us who we are. Each and every one of them is reliable, dedicated, creative, intelligent, passionate and so much more. Without them, we wouldn't be able to do what we do. For that, we are so grateful.

With his brother as an install technician, his wife helping with marketing and his younger sons helping 'drive equipment' - the family business has blossomed over the years. This growth allows our team to help so many lake residents get the most out of their time on the water. **Over the past 20 years, we've serviced over 50 lakes in the Midwest and helped countless customers make wonderful new memories with friends and family on the water.** From small Nebraska farm ponds to the Missouri River to giant lakes, we've built countless waterfront systems that will last lifetime after lifetime.



THE SERVICE AND INSTALL GUARANTEE

We're the only dealer in the area that will never sub out your service or installation. You will ALWAYS find our team installing and servicing your product. You purchased your product from us which means you trust us. We won't ever break that trust. That's our promise.







CONTENTS

- RHINODOCK HYDROHOIST ULTRALIFTS SHOREMASTER ALUMINUM LIFTS SHOREMASTER RS4 DOCK POLYDOCK ACCESSORIES WET STEPS WAVE ARMOR ATLAS BYCO DOCK

- RYCO DOCK POLY LIFT
- 21
- HEWITT MACS DOCKS

RHINODOCK®

Our passion is to design, build and deliver a place for you to enjoy life on the water. RhinoDock is the industry's top-of-the-line dock system, available in both floating dock, and fixed dock configurations to perfectly match the requirements your waterfront property. Trust that your RhinoDock premium dock system is built with industry-leading strength, unmatched dock stability, and time-tested design.

UNBEATABLE STABILITY AND STRENGTH

A 12-inch truss frame, concrete decking and more mean RhinoDock[™] steel systems offer a level of security and stability that an aluminum floating system cannot match.

A PERFECT FIT FOR YOUR UNIQUE NEEDS

You are in control - from the number of slips to the roof style and roof color, decking accessories, and beyond - your dock is uniquely yours.

PREMIUM PROTECTION WITH PEACE OF MIND

RhinoFloat® flotation provide superior capacity, extreme puncture resistance, and are environmentally safe.

DESIGNED FOR THE HARSHEST CONDITIONS

Originally developed in the harshest conditions of the Lake of the Ozarks, our floating dock is time tested to withstand the harshest marine conditions and is the only setup we've seen that handles Nebraska's winds and storms.



ROOF OPTIONS

MARINE GABLE ROOF

The Marine Gable Roof originates from the original design lines of large multi-slip marinas found throughout the southern United States. This roof style is very cost competitive and simple to install while providing great watercraft protection.



A-FRAME GABLE ROOF

The A-Frame Gable Roof provides RhinoDock owners a traditional look that is familiar and similar to typical home roof construction in design and shape. The A-Frame gable allows for a wide range of deck and patio configurations.



HIP ROOF


The Hip Roof from Rhino Marine Systems is an attractive option and is generally chosen when customer is seeking to match the dock roof lines to those of the home for a consistent appearance.





CANOPY FRAMES

For a lighter and less permanent coverage option, pair the RhinoDock with a ShoreMaster Traditional Canopy Frame. Superior craftsmanship and design paired with premium components and fabrics provide the ultimate protection for your watercraft. Deep rounded ends allow you to tuck your watercraft completely underneath the frame, while our vented canopy covers, available in three premium fabrics, still allow for breath-ability to inhibit mold and mildew.



METAL ROOF COLOR SWATCHES

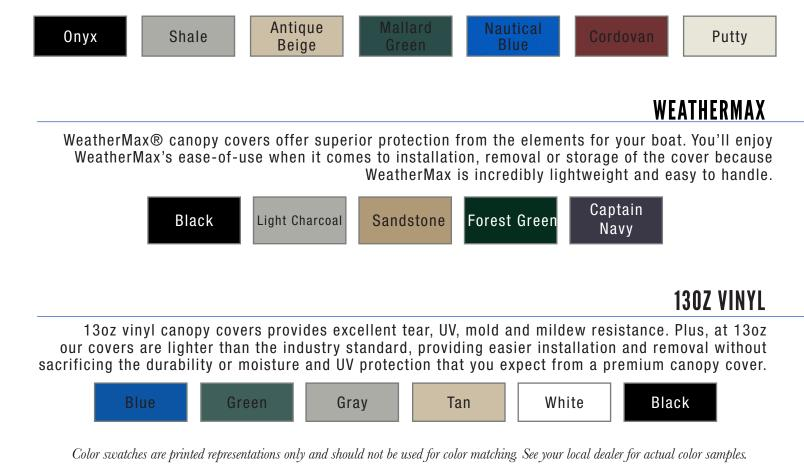
RhinoDock offers 14 standard colors and 2 premium roof panel colors to choose from to provide you with a dock system that matches your style and your shoreline. RhinoDock roofing panels are available in 26 gauge steel to provide you with the perfect balance between strength and weight.



CANOPY COVERS COLOR SWATCHES

HARBORTIME

HarborTime, offers a lightweight cover option, weighing 11 oz. per sq. foot. HarborTime is highly water repellent and resistant to both mildew and ultraviolet light making it ideal for a boat lift canopy.



HYDROHOIST ULTRALIFTS®

Our most popular model boat lift, the ULTRALIFTS Series is built polyethylene tanks that are highly resistant to impact and low-water damage. Flexing when stressed, the tanks return undamaged to their original shape! All the steel parts are above water* -a revolutionary enhancement for the industry- to defy rust, corrosion, and the elements. This protects your boat for years of convenient and carefree storage. We have models available to hoist boats ranging from 4,400-32,000 lbs. *Standard installation

HydroHoist offers the UltraLift Series and HarborHoist models for Wake/Surf Boat styles. Our lifts feature polyethylene tanks that are highly resistant to impact and low-water damage. Flexing when stressed, the tanks return undamaged to their original shape! We have models available to hoist boats ranging from 4,400-32,000 lbs.

)WN

HodoHois

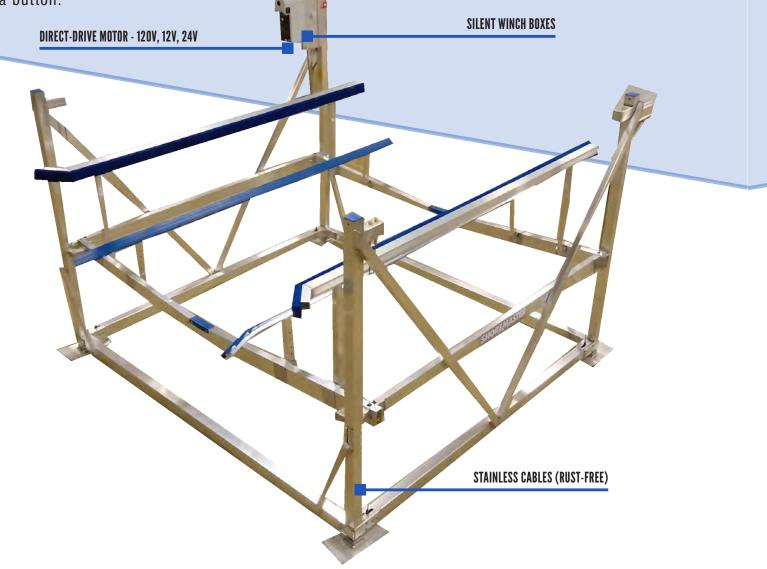
HydroHoist BOAT LIFTS

LEARN MORE AT BOATLIFT.COM



SHOREMASTER VERTICAL LIFTS

The ShoreMaster Aluminum lift is the strong stationary lift to-date and can handle Nebraska's tough wind storms. As the pioneers of the welded aluminum boat lift with a passion for continuous improvement, we have perfected our design to offer superior stability, reliability and performance season after season. Welded construction and premium components make ShoreMaster Vertical Lifts the most trusted boat lift in the industry as well as the easiest to install and own. Our double v-side design provides easy access to your watercraft, and our exclusive Whisper Winch offers the market's quietest operation. Plus, when you add a boat lift motor use becomes as easy as the push of a button.





SHOREMASTER INFINITY RS4 DOCK

Thousands of waterfront property owners just like you have chosen the Infinity RS4 sectional dock for its lightweight, yet solid, all-aluminum welded construction and InfinityTrack[™] accessory system.



LEARN MORE AT SHOREMASTER.COM

UNLIMITED CONFIGURABILITY

Maximize your shoreline with curved frame sections for clean lines and easy configurability.



EASY CUSTOMIZATION

The InfinityTrack[™] accessory system makes it easy to install and remove accessories without tools.



PREMIUM STABILITY

5-Sided Dock Legs[™] help provide three points for unmatched dock stability and safety.



POLYDOCK PRODUCTS

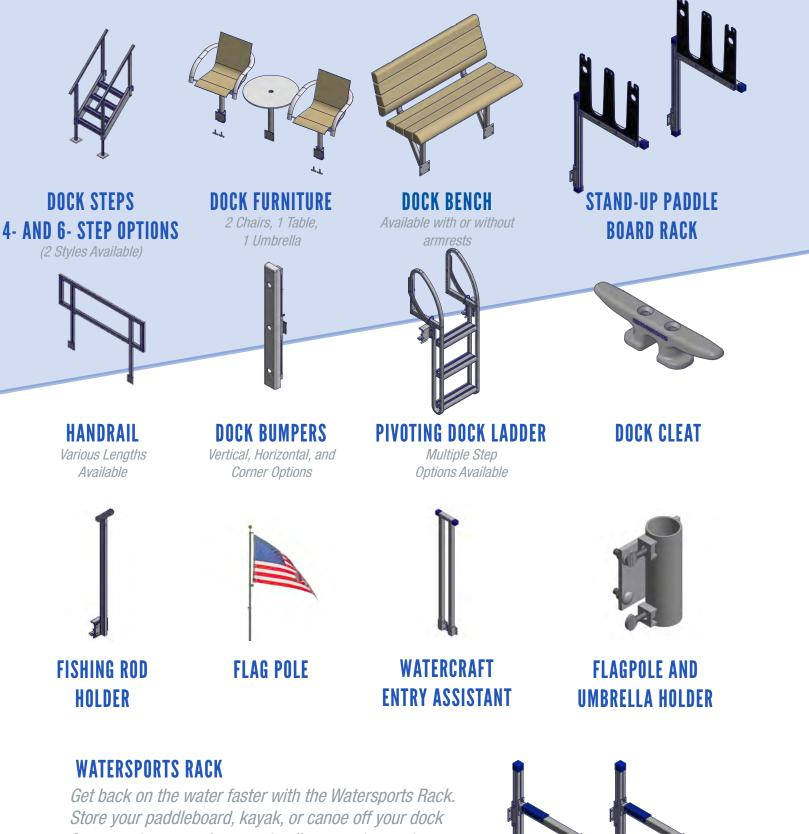
PolyDock is a modular, rotationally molded, polyethylene floating dock system designed to look great at your shoreline, and provide you with exceptional value for years. The recessed areas on the bottom of each section help to provide stability between the dock and the surface of the water. This means less movement as you walk the length and width of your dock system. PolyDock is designed to feel firm underfoot along the length and width of its slip-resistant brick patterned surface, so you and your family will enjoy every day spent on your PolyDock modular floating dock system. PolyDock is a great choice for nearly any waterfront application because its modular design is made to last, highly configurable, and easy to add on as your needs change, plus, PolyDock is easy to own because it requires minimal maintenance.

EARN MORE AT POLYDOCKPRODUCTS.COM




SAL BERNER STREET


AVAILABLE ACCESSORIES



for easy storage and access to all your watersports accessories. Choose between a single or double rack and attach anywhere along the perimeter of your dock to accommodate your setup and needs.









4

F








WET STEPS

Wetsteps are an all aluminum dock ladder that makes it easy to safely get in and out of the water. They are durable, lightweight, and can flip up out of the water when you are not using them. The steps come in multiple configurations - 4-step, 5-step and 6-step. People (and dogs) of all ages are able to safely step out of the water when using them.



They even have high-dives for some extra fun on the water!

COLOR OPTIONS

We regularly stock silver vein, candy blue, candy red, teal, and brushed aluminum finish, but we can special order others of your choosing.





Wave Armor is a functional, aesthetically pleasing and durable brand. Wave Armor incorporates a flagstone paver styler with a textured finish and uses a patented H-Beam connection system underneath which secures sections together underneath for a clean topside surface.





WAVE ARMOR DOCK


KAYAK LAUNCH




WAVE ARMOR DOCK WITH PWC PORTS



WAVE ARMOR DOCK WITH PONTOON PORT







Atlas carries a tried and true lift design with options for a hydraulic or manual style to best fit your specific needs. Atlas gives customers the opportunity to obtain a high quality lift on a budget price.



5000 lb. MANUAL WINCH BOAT LIFT



5000 & 6000 lb. HYDRAULIC BOAT LIFTS



7000 lb. HYDRAULIC BOAT LIFT



HYDRAULIC LIFT CONTROL BOX



Ryco makes high quality lifts that you can count on. Their models range from 1 and 2 capacity jet ski lifts and 5,000 to 20,000lb boat lifts.



DOUBLE JET SKI LIFT




SINGLE JET SKI LIFT



BOAT LIFTS RANGING FROM 5,000 TO 20,000 Ib. LOAD CAPACITIES





Poly Lift Boat Lifts are the trusted solution for protecting your watercraft. Their top notch build, patented designs, and virtually indestructible polyethylene tanks leave the competition behind. Maintenance such as osmotic blistering, drive line corrosion and electrolysis damage are minimized. Their tanks come with a lifetime warranty.



Poly Lifts Roto Lifts are tested on some of the busiest waters in the USA. The Roto Lift raises your boat above the elements, protecting it from wind and wave action in its slip and isolating your hull's running gear from effects of in-water storage. The lift arms feature torsion clamps, roto molded high-density polethylene tanks, five-year frame warranty, and lifetime tank warranty.

Roto Lift models can hold watercrafts ranging from 3,500 to 11,000 lbs. They can be customized to fit any boat.



SHALLOW WATER LIFTS



STANDARD DEPTH LIFTS




For over 50 years, Hewitt's dock systems have been trusted in longevity and quality. It's the parts you don't see like the floats and hardware that make a big difference in reliability.



CUSTOM FLOATING DOCK



CUSTOM FLOATING DOCK



TRUSS FLOATING DOCK



Based out of Missouri, Mac's Docks has been building high quality dock structures for over 18 years. Family-owned and operated, their experience, quality and customer service is unmatched.

UNMATCHED QUALITY

A full 9-inch 2"x2" truss frame. Full black poly bumper covering the full perimeter of the side dock. A steel frame hot-dipped in galvanized.

FULLY CUSTOMIZABLE

No matter your idea they can make it happen - from a simple single slip dock to a full marina you will receive exactly what you envision for your waterfront and be sure to turn heads.



ROOF OPTIONS

GABLE ROOF



HIP ROOF



A-FRAME ROOF



METAL ROOF COLOR SWATCHES

Mac's Docks offers 20 different color options for you to choose from to best fit your style and waterfront.



















CREATING MEMORIES ONE DOCK AT A TIME

2863 WaConDa Road Union, NE 68455

Zblservice.com | zach@zblservice.com | Zach Sherwin - 402.297.4247 Don Tex - 402.619.6858 | Brock Altman 402.960.0403